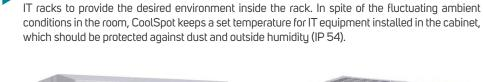
TARGETED COOLING & AIRFLOW MANAGEMENT

COOLSPOT AIR CONDITIONING UNITS





CoolSpot products are small air conditioning units designed for Conteg PREMIUM and OPTIMAL







MAIN ADVANTAGES

- Perfect separation of cold and hot zone
- Compatible with Conteg racks RDF and RSF series
- No filters required
- Individual control of cooling per rack
- Cost effective cooling

SUITABLE FOR

- Remote communications rooms
- Site offices
- > Telecommunications closets
- > Racks with no or insufficient air conditioning
- Dusty space

DESCRIPTION:

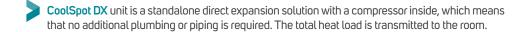
 Two different cooling principles – direct expansion and chilled water system.
 CoolSpot DX units include a complete refrigerant circuit with compressor, evaporator, condenser, and all necessary components and control systems. This air-condition is designed to deliver cooling capacity up to 6 kW for standalone cabinets. CoolSpot DX units are designed as Plug & Play cooling system easy to use that requires only power supply, and condensate drainage. Cooling capacity of the air-conditioning unit is controlled by EMB controller with a simply display to keep the set temperature in the Conteg cabinet.

CoolSpot CW was developed for places where heat and noise from compressor could be disturbing in the room. It requires connection to the chilled water piping system of the building. Cooling capacity of the air-conditioning unit is controlled by 2-way valve inside to keep the set temperature in the Conteg cabinet.

TARGETED COOLING & AIRFLOW MANAGEMENT

COOLSPOT DX





MAIN ADVANTAGES

- Complete refrigerant circuit is inside
- Equipped by condensate dissipater
- > Triple condensate protection
- > No filters required
- > Top and wall mount solution
- > Plug and play equipment, only power supply is needed

CoolSpot DX – Top Mount Version							
Direct expansion	Unit	AC-TM2-10	AC-TM2-14	AC-TM2-20	AC-TM2-28	AC-TM2-41	AC-TM2-60
Cooling capacity (L35L35)	W	900	1400	2000	2700	3800	5200
Cooling capacity (L35L50)	W	760	1170	1700	2300	2700	4100
Power supply	V/ph/Hz	230/1/50	230/1/50	230/1/50	230/1/50	230/1/50	400/3/50
Width	mm	325	400	400	450	450	600
Height	mm	335	450	450	480	480	550
Depth	mm	600	600	600	800	800	800
Maximum current	Α	3,2	5,2	5,7	7	9	4,6
Starting current	Α	15	17	22	32	36	25
Prefuse	Α	6	8	8	12	16	10
Power consumption	W	630	950	1200	1580	2000	2540
Cabinet airflow	m³/h	575	575	860	860	1450	1720
Cabinet temperature	°C	+25/+45	+25/+45	+25/+45	+25/+45	+25/+45	+25/+45
Ambient temp. limit	°C	+20/+55	+20/+55	+20/+55	+20/+55	+20/+55	+20/+55
Protection degree	IP	54	54	54	54	54	54
Noise level	dB(A)	67	58	62	77	77	77
Weight	kg	32	48	51,5	74,5	76,5	94
CABINET COMPATIBILITY							
Width	cm	60, 80					
Height	U	all					
Depth	cm	80	80	80	80, 100, 120	80, 100, 120	100, 120

CoolSpot DX – Wall Mount Version							
Direct expansion	Unit	AC-WM4-03	AC-WM4-05	AC-WM4-08	AC-WM4-10	AC-WM4-15	
Cooling capacity (L35L35)	W	320	550	750	1000	1500	
Cooling capacity (L35L50)	W	200	410	470	680	1220	
Power supply	V/ph/Hz	230/1/50	230/1/50	230/1/50	230/1/50	230/1/50	
Width	mm	280	315	315	315	395	
Height	mm	500	650	650	650	980	
Depth	mm	200	260	260	260	260	
Running current	Α	1,9	2,1	2,3	3,2	4,6	
Maximum current	Α	2,8	2,5	3,8	4,1	5,6	
Starting current	Α	6,1	9,8	10,1	15,9	21,2	
Prefuse	А	6	6	6	10	10	
Power consumption	W	335	370	410	550	800	
Cabinet airflow	m³/h	115	200	200	300	385	
Cabinet temperature	°C	+20/+50	+20/+50	+20/+50	+20/+50	+20/+50	
Ambient temp. limit	°C	-10/+55	-10/+55	-10/+55	-10/+55	-10/+55	
Protection degree	IP	54	54	54	54	54	
Weight	kg	18	27,7	27,7	30	39,7	
CABINET COMPATIBILITY							
Width	cm			all			
Height	U		42				
Depth	cm	60, 80, 100	60, 80, 100	60, 80, 100	60, 80, 100	60, 80, 100	

CoolSpot DX – Wall Mount Version							
Direct expansion	Unit	AC-WM4-20	AC-WM4-25	AC-WM4-30	AC-WM4-40		
Cooling capacity (L35L35)	W	2000	2500	3000	4000		
Cooling capacity (L35L50)	W	1600	1970	2380	3180		
Power supply	V/ph/Hz	230/1/50	230/1/50	230/1/50	230/1/50		
Width	mm	395	500	500	500		
Height	mm	980	1230	1230	1230		
Depth	mm	260	340	340	340		
Running current	Α	5,5	3,9	5,6	8,9		
Maximum current	А	9,4	6,6	9,2	14,2		
Starting current	А	22,3	23	25,1	29,6		
Prefuse	А	10	10	16	20		
Power consumption	W	1300	910	1330	1880		
Cabinet airflow	m³/h	470	550	860	860		
Cabinet temperature	°C	+20/+50	+20/+50	+20/+50	+20/+50		
Ambient temp. limit	°C	-10/+55	-10/+55	-10/+55	-10/+55		
Protection degree	IP	54	54	54	54		
Weight	kg	44,2	65	67,5	69		
CABINET COMPATIBILITY							
Width	cm	all					
Height	U	42					
Depth	cm	60, 80, 100	80, 100	80, 100	80,100		

TARGETED COOLING & AIRFLOW MANAGEMENT

COOLSPOT CW



CoolSpot CW units are designed to be connected to any chilled water system. Temperature inside the rack is controlled by 2-way valve.

MAIN ADVANTAGES

- > All heat load is transferred to the water out of the room
- Operation in unlimited room temperature
- > No filters required
- Top and wall mount solution
- No noise disturbance in a room

CoolSpot CW — Top and Wall Mount Version								
		Top mount			Wall mount			
Chilled water	Unit	AC-TW-15	AC-TW-50	AC-WW-06	AC-WW-15	AC-WW-25	AC-WW-50	
Cooling capacity (L35W10)	W	2200	6700	870	2200	3100	6700	
Power supply	V/ph/Hz	230/1/50	230/1/50	230/1/50	230/1/50	230/1/50	230/1/50	
Width	mm	772	905	306	402	402	503	
Height	mm	189	255	403	916	916	1091	
Depth	mm	404	509	113	206	206	293	
Maximum current	Α	0,23	1,02	0,28	0,23	0,36	1,02	
Prefuse	А	2	4	2	2	2	4	
Power consumption	W	52	260	33	52	80	230	
Cabinet airflow	m³/h	575	1450	330	575	860	1450	
Cabinet temperature	°C	+10/+65	+10/+55	+10/+55	+10/+55	+10/+55	+10/+55	
Pressure drop (water)	kPa	30	30	2	30	63	40	
Max. pressure (water)	kPa	1000	1000	500	1000	1000	1000	
Waterflow	l/h	150	860	150	150	500	860	
Water connection	"G	1/2	1/2	3/8	1/2	1/2	1/2	
Protection degree	IP	54	54	55	55	55	55	
Noise level	dB(A)	58	58	58	58	58	58	
Weight	kg	30	39	7	20	21	39	
CABINET COMPATIBILITY								
Width	cm	60, 80	60, 80	all				
Height	U	a	ll	42				
Depth	cm	80, 100, 120	100, 120	60, 80, 100	80, 100	80, 100	80, 100	

TOP COVER OR SIDE PANEL

Coolspot units are installed on the top or side of the rack. For these installations is necessary to order top cover or side panel (adapter) together with specific CoolSpot unit. These panels are ready for modification – cutouts.

WALL MOUNT ADAPTER					
Code	Description				
RSF-SP-42/60-WM-CS	Side panel for support of AC-Wx unit, ready for modification - cutout by type of CoolSpot unit, for Premium rack 42U, depth 600 mm				
RSF-SP-42/80-WM-CS	Side panel for support of AC-Wx unit, ready for modification - cutout by type of CoolSpot unit, for Premium rack 42U, depth 800 mm				
RSF-SP-42/100-WM-CS	Side panel for support of AC-Wx unit, ready for modification - cutout by type of CoolSpot unit, for Premium rack 42U, depth 1000 mm				

TOP MOUNT ADAPTER					
Code	Description				
CO-TU-60/80-TM-CS	Top cover for support AC-Tx unit, ready for modification - cutout by type of CoolSpot unit, for Premium rack width 600mm, depth 800 mm				
CO-TU-60/100-TM-CS	Top cover for support AC-Tx unit, ready for modification - cutout by type of CoolSpot unit, for Premium rack width 600mm, depth 1000 mm				
CO-TU-60/120-TM-CS	Top cover for support AC-Tx unit, ready for modification - cutout by type of CoolSpot unit, for Premium rack width 600mm, depth 1200 mm				
CO-TU-80/80-TM-CS	Top cover for support AC-Tx unit, ready for modification - cutout by type of CoolSpot unit, for Premium rack width 800mm, depth 800 mm				
CO-TU-80/100-TM-CS	Top cover for support AC-Tx unit, ready for modification - cutout by type of CoolSpot unit, for Premium rack width 800mm, depth 1000 mm				
CO-TU-80/120-TM-CS	Top cover for support AC-Tx unit, ready for modification - cutout by type of CoolSpot unit, for Premium rack width 800mm, depth 1200 mm				

MODIFICATION

Modification of the side panel or top cover for specific CoolSpot unit.

Code	Description				
XOM5555-xxx	Modification of the side panel or top cover for CoolSpot unit, (xxx = type of modification), necessary to use with side panel or top cover and specify type of the CoolSpot unit				

HOW TO ORDER

CoolSpot unit needs to be ordered together with mounting adapter and modification of the adapter.

COOLSPOT UNIT CODE	+	RACK CODE	+	MODIFICATION CODE
		An example of a correct Code:	:	
AC-WM4-20-4000	+	RSF-SP-42/100-WM-CS	+	X0M555-xxx

DETAIL TECHNICAL INFORMATION



AIR FLOW THROUGH THE RACK – COOLSPOT DX TM VERSION



AIR FLOW THROUGH THE RACK – COOLSPOT DX WM VERSION

COOL SPOT DX

The Conteg CoolSpot DX unit is a standalone direct expansion solution with a compressor inside, which means that no additional plumbing or piping is required. The condensate is removed thanks to a condensate dissipater (1.4 kW version and above) and water detection is guaranteed by a triple condensate protection system. This means that the condensation normally associated with air conditioning systems is reduced or eliminated, giving total flexibility for deployment. The special condenser coil design enables perfect operation without any air filter, which reduces maintenance costs.

CoolSpot DX units feature electronic control boards as standard, which allows for superior control of the air conditioner over standard electromechanical types. The electronic control board ensures that the Conteg air conditioning units are running at optimal efficiency and not overcooling the cabinet.

When installing these units into closed areas always make sure that the room has sufficient clearance and adequate ventilation so that environmental operating conditions (up to $55\,^{\circ}$ C) are not exceeded.

CoolSpot cooling units are easily integrated with the monitoring system RAMOS to provide remote notification about the temperature inside the rack.

COOLSPOT DX TOP MOUNT (AC-TM-xx) delivers exceptional cooling capacity without needing additional floor area required for a rack. The CoolSpot TM solution is available in capacities ranging from 0.9 kW to 5.2 kW to provide required cooling of the rack. The air conditioning unit is delivered with a special rack top-mount plate adapted to perfectly fit the selected size of the CoolSpot unit. These CoolSpot TM cooling units are compatible with the free-standing RSF and RDF rack series.

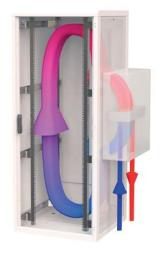
COOLSPOT DX WALL MOUNT (AC-WM-xx) units are ideally suited for spaces where there is insufficient clearance to install a roof-mount solution. Conteg CoolSpot WM solutions are available with capacities ranging from 0.4 kW to 4.0 kW per one cooling unit. Up to two CoolSpot WM cooling units can be fitted to one rack for desired redundancy and safety. The air-conditioning unit is delivered with a special rack side panel adapted to perfectly fit the selected CoolSpot unit size. These CoolSpot WM cooling units are compatible with the free-standing RSF and RDF rack series.



The standard warranty period is 12 months. For more information visit **www.conteg.com**



AIR FLOW THROUGH THE RACK – COOLSPOT CW TM VERSION



AIR FLOW THROUGH THE RACK
- COOLSPOT CW WM VERSION

COOLSPOT CW

The CoolSpot CW can be installed in rooms where people are working since it makes little noise, and there is no heat load coming out of the unit. When installing these units into closed areas, always make sure that the room has sufficient space above or to the side of the cabinet.

The CoolSpot CW includes a 2-way solenoid valve with a gas-loaded mechanical thermostat in return air. Temperature set point can be adjusted from 20 to 46 °C. Cooling control band is 4K. If high condensate level is detected, it closes solenoid valve while fans keep running.

CoolSpot cooling units are easily integrated with the RAMOS monitoring system to provide remote notification about the temperature inside the rack.

coolspot cw top Mount (Ac-Tw-xx) units have an exceptional cooling capacity and do not need additional rack floor area. The CoolSpot AC-TW-xx solution is available in nominal cooling capacities, ranging from 2.2 kW to 6.7 kW (cooling capacity depends on the water, air temperature and water flow). Since it is mounted on the roof of the rack, some overhead clearance will be necessary. CoolSpot AC-TW-xx cooling units are compatible with the free-standing RDF and RSF rack series.

The big advantage of this top-mount model is that it perfectly matches the Conteg cabinet that's fitted with a separation frame and blanking panels. This arrangement ensures that the cold zone is in the front of the IT components in the rack. The air from the hot zone in the rear part of the cabinet is sucked into the CoolSpot cooler.

COOLSPOT CW WALL MOUNT (AC-WW-xx) solution is available in nominal cooling capacities, ranging from 0.9 kW to 6.7 kW (cooling capacity depends on the water, air temperature and water flow). Since CoolSpot AC-WW-xx cooling units are installed instead of one of the rack 's side panels, there is no need for overhead clearance. CoolSpot AC-WW-xx cooling units are compatible with the free-standing RDF and RSF rack series.

It is recommended for projects with insufficient clearance to install a top-mount solution and cold water is present. Hot air is sucked from the top of the rack, and the cold air is delivered to the bottom. The advantage of this wall-mount model is that it makes it possible to connect two CoolSpot AC-WW-xx cooling units to one rack. This way the required redundancy of the cooling source is ensured.



The standard warranty period is 12 months. For more information visit **www.conteg.com**



CONTEG, spol. s r.o. Headquarters:

Na Vitezne plani 1719/4 140 00 Prague 4 Czech Republic Tel.: +420 261 219 182 conteg@conteg.com www.conteg.com

Production plant:

K Silu 2179 393 01 Pelhrimov Czech Republic Tel.: +420 565 300 300

Local Branches/Offices:

Austria/Germany/Switzerland: +420 261 219 182 Benelux: +3176 5420 709 Southeastern Europe: +49 172 8484 346 Finland: +358 50 414 1257 France/Italy/Maghreb: +33160045590 Middle East: +971 55 508 3241 Russia/CIS: +7 495 967 3840 Saudi Arabia: +966 54 000 2341

